

Knowledge Organisers Year 3 Science



Contents

Plants	рЗ
The Skeleton and Muscle Systems	p4
Rocks and Soils	p5
Light	p6
Forces and Magnets	р7



PARTS OF A PLANT

FLOWERS

The **flowers** are often brightly coloured and smell to attract insects.

Insects help with the plants reproduction through pollination.

LEAVES

The **leaves** use light from the sun, along with carbon dioxide from the air and water to make food for the plant. This process is called photosynthesis.

STEM / TRUNK

The **stem** carries water and nutrients to different parts of the plant. They keep the plant upright.

ROOTS

The **roots** of a plant take up water and nutrients from the soil. The roots also keep the plant steady and upright in the soil; they "anchor" the plant.

PLANT REPRODUCTION

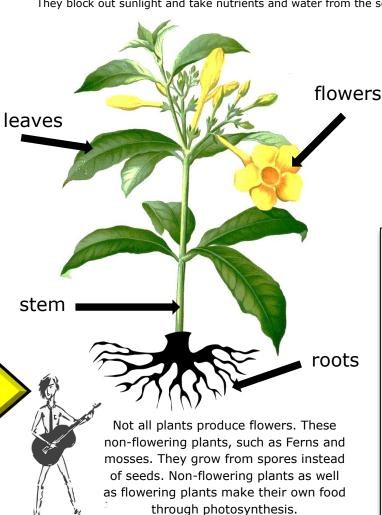
Pollination - Pollen is carried by insects or blown by the wind from one flower to another. This process is called pollination. Fertilisation - Pollen reaches the carpel of the new flower. Pollen then travels to the ovary where it fertilises egg cells (ovules) to make seeds. This process is called fertilisation.

Seed Dispersal - The seeds are scattered by animals or the wind. This process is called **dispersal**. Some of the seeds will grow into new plants.



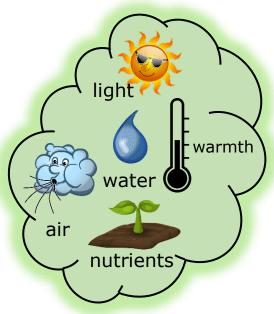
Smaller plants find it hard to survive when larger plants take up space.

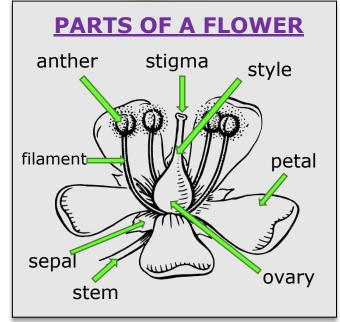
They block out sunlight and take nutrients and water from the soil.



Page **3** of **7**

What does a plant need to grow?



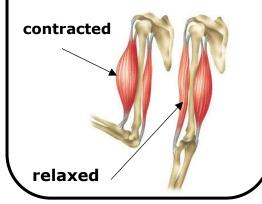


Muscles

Skeletons move because bones are attached to muscles.

When a muscle **contracts** (bunches up), it gets shorter and so pulls up the bone it is attached to.

When a muscle **relaxes**, it goes back to its normal size.



HEALTHY EATING

To keep your body fit and healthy you need a balanced diet using all of the food groups.

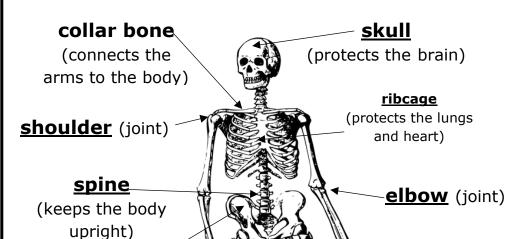
<u>Carbohydrates</u> – Main source of energy for our bodies (rice, potatoes, pasta and bread). <u>Protein</u> – Repairs and builds muscles,

Protein – Repairs and builds muscles, organs and immunity (fish, meat, eggs and cheese).

Sugar and Fats – Stored for energy and creates a layer of fat to keep us warm. Should not have too much of these (chocolate, sweets, butter, oil, cream).

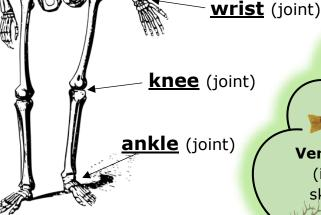
<u>Vitamins and Minerals</u> – Keeps us growing and fighting infections (fruit and vegetables).

The Skeleton and Muscle System





- 1.) Tooth decay is the destruction of your tooth enamel
- 2.) Milk is a good source of calcium and good for your teeth.
- 3.) Plaque, a sticky film of bacteria, constantly forms on your teeth.
- 4.) When you eat or drink foods containing sugars, the bacteria in plaque produce acids that attack tooth enamel.
- 5.) Tooth ache and bad breath are symptoms of tooth decay.

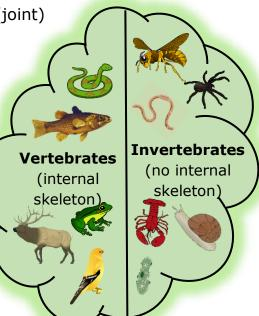


Page **4** of **7**

pelvis (balance and support the

legs)

The skeleton protects our internal organs, keeps us supported and helps us move.



SEDIMENTARY

These rocks form under the sea. Rocks are broken into small pieces by wind/water (**erosion**). They settle as mud, sand, minerals and even remains of living things. Over time, layers pile up and the pressure turns this **sedimen**t into rock.



limestone chalk sandstone

Rocks and Soils



FOSSILS

A fossil is the remains or the impression left by a prehistoric plant or animal embedded in rock.

It takes place in sedimentary rock because the heat from lava and magma in igneous and metamorphic rock would be too high for fossils to survive.



<u>AIR</u> – Oxygen, carbon dioxide, nitrogen etc.

ORGANIC MATTER -

What is soil made

Living and dead plants and animals.

WATER – Air and water fill the gaps between particles of soil.

MINERALS Minerals come from
broken down rock.

Igneous

Far underground, the temperature is so hot, rock melts into a liquid (molten rock).

When the liquid is underground it is called 'magma' and it can cool to form an intrusive rock. When it spills out (volcano), the liquid is called 'lava' and it cools to form extrusive rock.



obsidian granite basalt

magma

METAMORPHIC

When sedimentary or igneous rock is near magma, it **heats** up and chemicals change in the rock. However, it does not heat up enough to melt it. As it cools it becomes metamorphic rock.



These rocks are made by humans. <u>CONCRETE</u> – a mixture of water, sand/rock/gravel and cement (chalk & clay)

BRICKS – Clay soil, sand or lime which have been air-dried or fire-hardened. **MOCK ROCK** – Victorians made rock gardens and surfaces that looked like rock.



marble quartzite slate

- 1.) An animal, creature or plant dies
 2.) Overline and the sets of potton of the sea. It and the sets the space where the bones used to be (mould fossils).
- **3.)** Sometimes sediment enters the space where the bones used to be and takes the shape of the creature (cast fossil).
- **4.)** Over a long period, the sea may recede / go back leaving the rock.

Page **5** of **7**



5.) Erosion and weathering of the rock means the fossil can now be seen!

PROPERTIES OF ROCKS

- 1.) HARD / SOFT Some rocks need to be cut or split with tools because they are so hard (e.g. granite) but others are soft and can be moulded (e.g. clay).
- **2.)** PERMEABLE / IMPERMEABLE Permeable rocks allow water to pass through (e.g. pumice) but impermeable rocks do not let water pass through (e.g. marble)
- **3.)** DURABLE Rocks which are resistant to erosion last longer and are more durable. Buildings are often made with these (e.g. limestone)
- **4.)** DENSITY If the particles in the rock are tightly packed then it has a high density. These rocks would sink in water (e.g. basalt).



As the earth spins, it makes the sun appear to rise in the east in the morning. Because the sun hits an object at an angle, the shadow is long.

As the earth continues to spin the sun is overhead by midday. Because the sun hits the object from above, the shadow is short.



As the earth spins and the sun sets in the west in the evening, the shadow is long.



- **1.)** We can see objects because light reflects off them and into our eyes.
- **2.)** Light reflects off most objects, especially colours like white and yellow.
- **3.)** If there is no light at all (pitchblack), then there is no light to reflect and we can't see anything at all.
- **4.)** At night you can still see a bit in the dark because the moon is reflecting light.

Light



Light travels in straight lines. It travels from the light source either directly into our eyes, or reflecting off objects at 670 million mph.

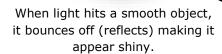
Because light travels in straight lines, when it hits an object, it is blocked. It can't bend around the object so it casts a shadow.



Opaque: This is the name given to objects which light *cannot* travel through. They block light and create

Translucent: This is the name given to objects which *some light can* travel through.

Transparent: This is the name given to objects which light *can* travel through.






Rainbows are formed when the sun shines through water particles (transparent) and when white light passes through, it 'bends' and splits into the range of colours which make white light

shadows





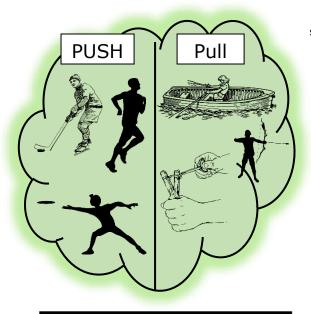
It reflects light so doesn't create it.

Opaque: This is the name given

ROY G. BIV

PUSHING AND PULLING

A force is a push or pull acting on an object as a result of the object's interaction with another object. Forces can make objects stop or start movina.



FUN FACTS ABOUT MAGNETS

- The most powerful magnet in the universe is a star called 'Magnestar'.
- Animals can be affected by magnetic pulls. Birds and turtles navigate by them and sharks are repelled by them!
- Earth's core is said to be filled with iron and nickel (metals which give it a magnetic field).

Forces and Magnets

Friction

When objects are pushed or pulled, an opposing force can be felt. This opposite force is called 'friction'. Friction causes things to slow down or stop. The grip on our shoes stops us slipping. Therefore, friction is great.

Ice-skates on an ice-rink will move for a long time because there is very little friction. The rougher the surfaces, the greater the friction.

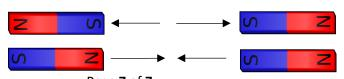


This rubbing of two surfaces can release energy, causing heat. (Try rubbing your hands together!)

Magnetic Poles

When two magnets are close, they create pushing or pulling **forces** on one another. These forces are strongest at the ends of the magnets. The two ends of a magnet are known as the **north pole** (N) and the **south pole** (S).

> The Same poles repel / The opposite poles attract If you try to put two magnets together with the **same** poles pointing towards one another, the magnets will push away from each other. We say they **repel** each other. Opposite poles **attract** and are brought together.



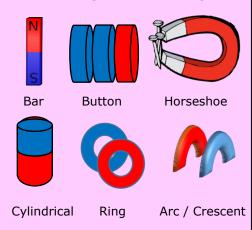
Page **7** of **7**

What is a Magnet?

A magnet is a special object which produces an area of magnetic force around itself called a magnetic field.

If a *metal* object enters this magnetic field, they will be attracted towards the magnet and end up sticking to it. (Non-metallic objects such as wood, plastic or fabric would not be attracted to it.)

Here is a range of different magnets:





Inside a compass is a small magnetic pin which constantly points north.

Earth has a natural magnetic field which means the pin turns to always face north and helping people find their way.